
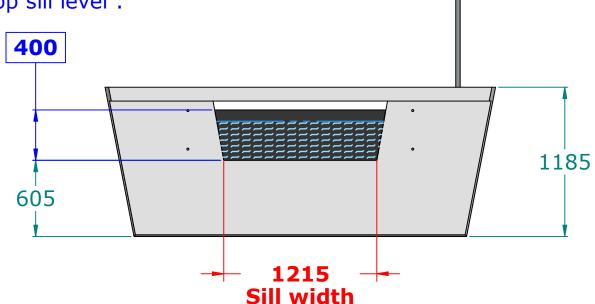
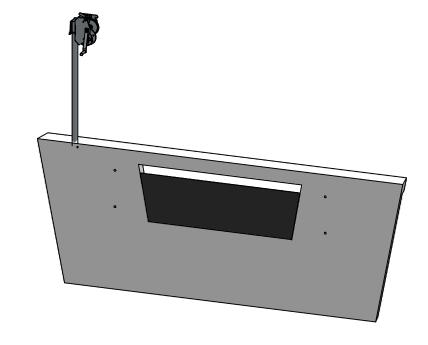
Top view



Height from the top of the closed door to E4 Flat Stop sill level :



Upstream view



E4 Flat Stop - Assembly General arrangement

- Recommended is 100mm of freeboard on the upstream side of the rubber door.

E4 Flat Stop

All dimensions in millimetres unless otherwise stated.

info@padmanstops.com.au tel. 03 5874 5282

